



FOLIO: Interface Design Studio has created a group of supplementary assets that show our newest products in a variety of spaces representing every segment, as well as demonstrate both aspirational design capabilities or practical application in any space—all driven by our launch palettes. Also included is a color placement guide, which shows the position and percentage of hues of each product colorway—serving as a quick and helpful visual reference for customizing color.

SECOND STORY COLLECTION

Product Launch Palette



1) Brownstone: Turtle Bay 105868, 2) Brownstone: Soho 105869, 3) WW895: Moorland Weave 105378, 4) WW870: Linen Weft 105343, 5) WW860: Flannel Tweed 105352, 6) WW890: Black Dobby 105386, 7) Drawn Lines: Silver A00908, 8) Drawn Lines: Diamond A00909, 9) Night Flight: Blackout 105706, 10) Sublet: Sutton Place 105882, 11) Duplex: Turtle Bay 105892, 12) Duplex: Soho 105893, 13) Classic Seven: Sutton Place 106095, 14) FLOR Hollin Hills: Flint



PRODUCT SUBLET
COLOR 105882 SUTTON PLACE
SIZE 50cm
INSTALLED PATTERN BY TILE (ASHLAR)

PRODUCT HOLLIN HILLS
COLOR 106119 FLINT
SIZE 50cm

INSTALLED PATTERN BY TILE (NON DIRECTIONAL)






PRODUCT CLASSIC SEVEN
COLOR 106095 SUTTON PLACE
SIZE 50cm
INSTALLED PATTERN BY TILE (MONOLITHIC)
PRODUCT SUBLET

COLOR 105882 SUTTON PLACE SIZE 50cm INSTALLED PATTERN BY TILE (ASHLAR)

PRODUCT WW870
COLOR 105343 LINEN WEFT
SIZE 25cm x 1m
INSTALLED PATTERN BY TILE (ASHLAR)





PRODUCT HOLLIN HILLS COLOR 106119 FLINT SIZE 50cm

INSTALLED PATTERN BY TILE (NON DIRECTIONAL)

PRODUCT BROWNSTONE COLOR 105868 TURTLE BAY, 105869 SOHO

SIZE 25cm x 1m INSTALLED PATTERN BY TILE (ASHLAR)



Interface PRODUCT BROWNSTONE COLOR 105868 TUPLE BAY

COLOR 105868 TURTLE BAY

SIZE 25cm x 1m

INSTALLED PATTERN BY TILE (ASHLAR)

PRODUCT WW895

COLOR 105378 MOORLAND WEAVE

SIZE 25cm x 1m


INSTALLED PATTERN BY TILE (ASHLAR)











PRODUCT SUBLET

COLOR 105882 SUTTON PLACE

SIZE 50cm

INSTALLED PATTERN BY TILE (ASHLAR)

PRODUCT DUPLEX

COLOR 105894 SUTTON PLACE

SIZE 50cm


INSTALLED PATTERN BY TILE (MONOLITHIC)

PRODUCT NATURAL WOODGRAINS

COLOR A00207 WASHED WHEAT


SIZE 25cm x 1m

INSTALLED PATTERN BY TILE (ASHLAR)





PRODUCT BROWNSTONE
COLOR 105870 SUTTON PLACE
SIZE 25cm x 1m
INSTALLED PATTERN BY TILE (ASHLAR)
PRODUCT CLASSIC SEVEN
COLOR 106095 SUTTON PLACE
SIZE 50cm
INSTALLED PATTERN BY TILE (ASHLAR)



Classic Seven



